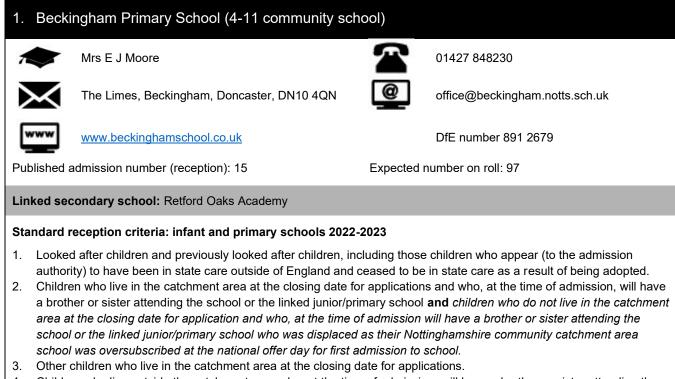
rimary schools

Bassetlaw

For Nottinghamshire community and voluntary controlled schools, the standard oversubscription criteria are detailed in the *Admissions to schools: Guide for parents.*

The application breakdown at the back of this document is based on information on national offer day 16 April 2021. For academy, foundation and voluntary aided schools which were oversubscribed in the intake year for 2021-2022 it is not possible to list the criterion under which each application was granted or refused as the criteria for each of these schools are different and are applied by the individual admission authority. For details of allocation of places, please contact the school for further information.

All school information is correct at the time of print (August 2021) but is subject to change.



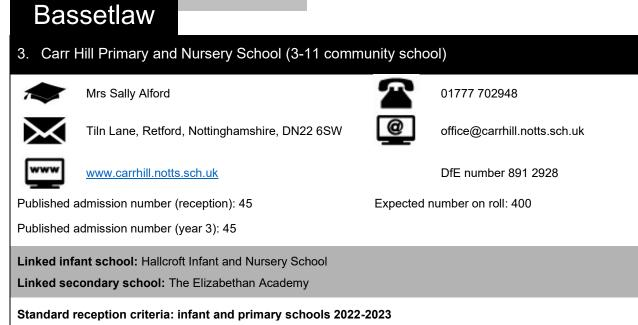
- 4. Children who live outside the catchment area who, at the time of admission, will have a brother or sister attending the school or the linked junior/primary school.
- 5. Children who live outside the catchment area.

Bassetlaw

2. Bracken Lane Primary Academy (3-11 academy converter) Mrs Helen Cawkill 01777 705017 Bracken Lane, Retford, Nottinghamshire, office@brackenlaneprimary-ac.org.uk DN22 7EU www.brackenlaneprimary-ac.org.uk DfE number 891 2353 Published admission number (reception): 30 Expected number on roll: 213 Linked secondary school: Retford Oaks Academy Summary of admission oversubscription criteria 2022-2023 1. Looked after children and previously looked after children. Children who live in the catchment area* and who, at the time of admission, will have a sibling attending the academy. 2. 3. Children who live outside the catchment area and who, at the time of admission, will have a sibling attending the

- academy.4. Children of staff who have been employed at Bracken Lane Primary Academy for at least 2 years and/or are recruited to fill a demonstrable skill shortage
- 5. Other children who live in the catchment area.
- 6. Children who live outside the catchment area but who are attending Bracken Lane Primary Academy nursery class on the closing date for applications.
- 7. Other children who live outside the catchment area.

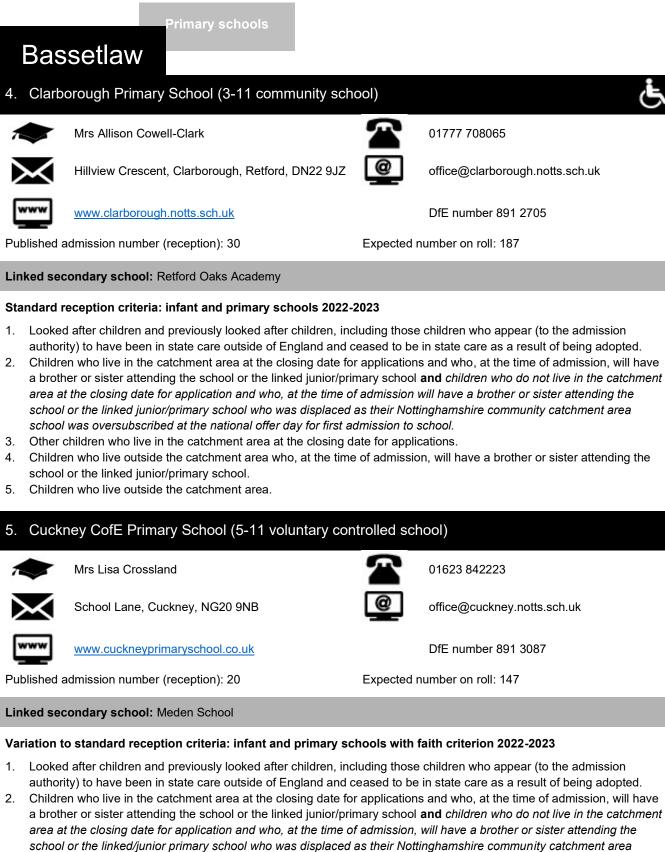
Bassetlaw - school information 2022-2023



- 1. Looked after children and previously looked after children, including those children who appear (to the admission authority) to have been in state care outside of England and ceased to be in state care as a result of being adopted.
- 2. Children who live in the catchment area at the closing date for applications and who, at the time of admission, will have a brother or sister attending the school or the linked junior/primary school **and** children who do not live in the catchment area at the closing date for application and who, at the time of admission will have a brother or sister attending the school or the linked junior/primary school as their Nottinghamshire community catchment area school was oversubscribed at the national offer day for first admission to school.
- 3. Other children who live in the catchment area at the closing date for applications.
- 4. Children who live outside the catchment area who, at the time of admission, will have a brother or sister attending the school or the linked junior/primary school.
- 5. Children who live outside the catchment area.

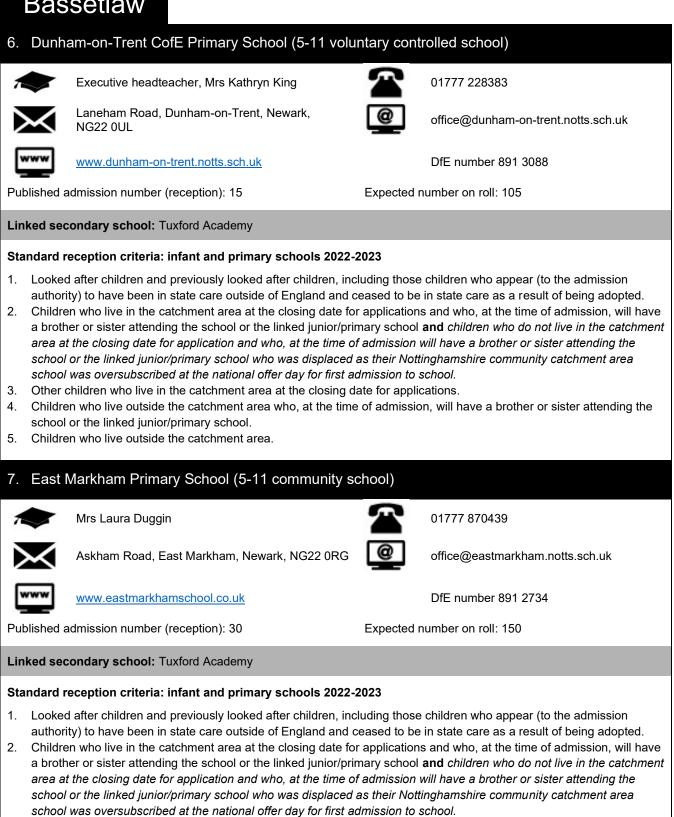
Standard junior/primary criteria: year 3 admissions from a linked infant school 2022-2023

- 1. Looked after children and previously looked after children, including those children who appear (to the admission authority) to have been in state care outside of England and ceased to be in state care as a result of being adopted.
- 2. Children who attend the linked infant school at the closing date for applications and who, at the time of admission, will have a brother or sister attending the school or the linked infant school.
- 3. Other children who attend the linked infant school at the closing date for applications.
- 4. Children who live in the catchment area at the closing date for applications, who do not attend the linked infant school but who, at the time of admission, will have a brother or sister attending the school or the linked infant school.
- 5. Other children who live in the catchment area at the closing date for applications and do not attend the linked infant school.
- 6. Children who live outside the catchment area and who do not attend the linked infant school but who, at the time of admission, will have a brother or sister attending the school or the linked infant school.
- 7. Children who live outside the catchment area

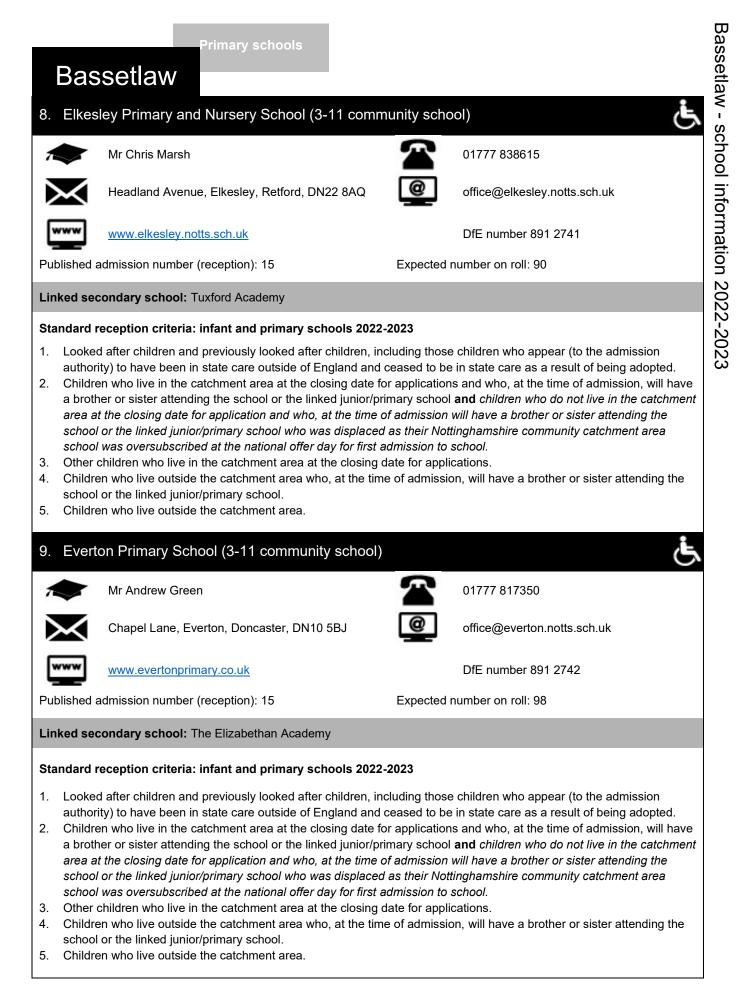


- school was oversubscribed at the national offer day for first admission to school.
- 3. Other children who live in the catchment area at the closing date for applications.
- 4. Children who live outside the catchment and who, at the time of admission, will have a brother or sister attending the school or the linked junior/primary school.
- 5. Children who live outside the catchment area and whose parent attends the relevant church/churches.
- 6. Children who live outside the catchment area.

Bassetlaw



- Other children who live in the catchment area at the closing date for applications. 3.
- 4. Children who live outside the catchment area who, at the time of admission, will have a brother or sister attending the school or the linked junior/primary school.
- 5. Children who live outside the catchment area.



Primary schools	
setlaw	
ton CofE (Aided) Primary School (3-11 vc	luntary aided school)
Mrs Helen Thomas	01777 838631
Gamston, Retford, Nottinghamshire, DN22 0PE	office@gamston.notts.sch.uk
www.gamstonschool.co.uk	DfE number 891 3546
dmission number (reception): 15	Expected number on roll: 112
ondary school: Tuxford Academy	
of admission oversubscription criteria 2022-202	3
g attending the school. children who live in the catchment area at the closin n who live outside the catchment area who, at the f n who do not meet any of criteria 1-4 but are on rol date for applications to reception. Priority is given children for whom the school received pupil premiu	time of admission, will have a sibling attending the school I in the school's Foundation Stage 1 (nursery) setting a to:
other Foundation Stage 1 children catchment area children who are applying on faith o Where the child has been admitted to communion Where the child has been baptised and has a pare	

(ii) Wh of the Church of England or a church that is a member of "Churches Together in England" or the Evangelical Alliance. (iii) Where the child has a parent or legal guardian who regularly attends* either the Church of England or a church that is a member of "Churches Together in England" or the Evangelical Alliance or a place of worship which follows the teachings of one of the other major world faiths (Buddhism, Hinduism, Islam, Judaism, Sikhism)

Published adm

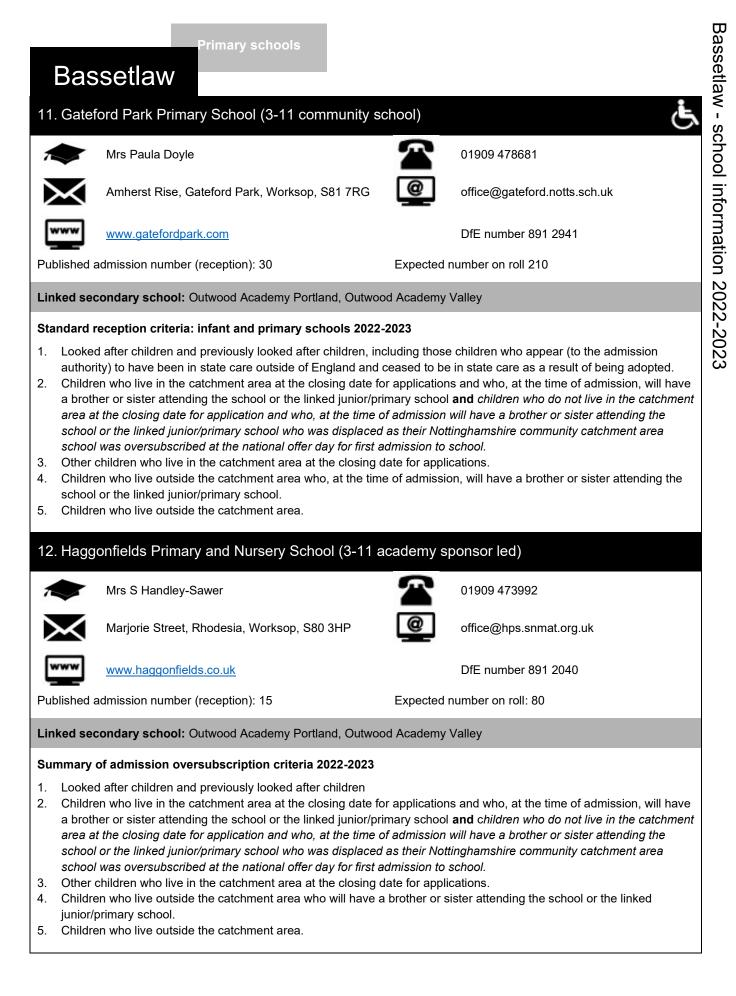
Bass

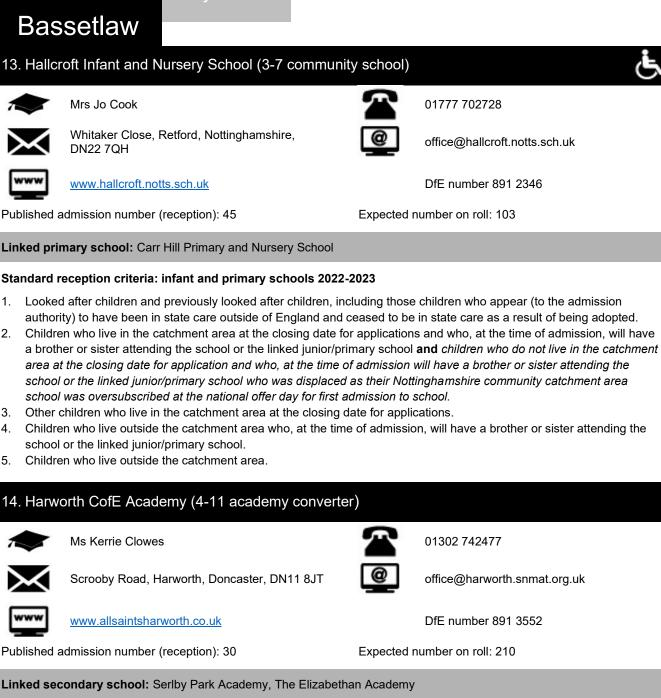
10. Gamstor

Linked second

Summary of a

- Looked aft 1.
- 2. Children w vill have a sibling at
- 3. Other child
- 4. nool.
- Children w 5. Children w
- at the closing dat
 - a) chil b) othe
- 6. Out of cato
 - (i) Wh





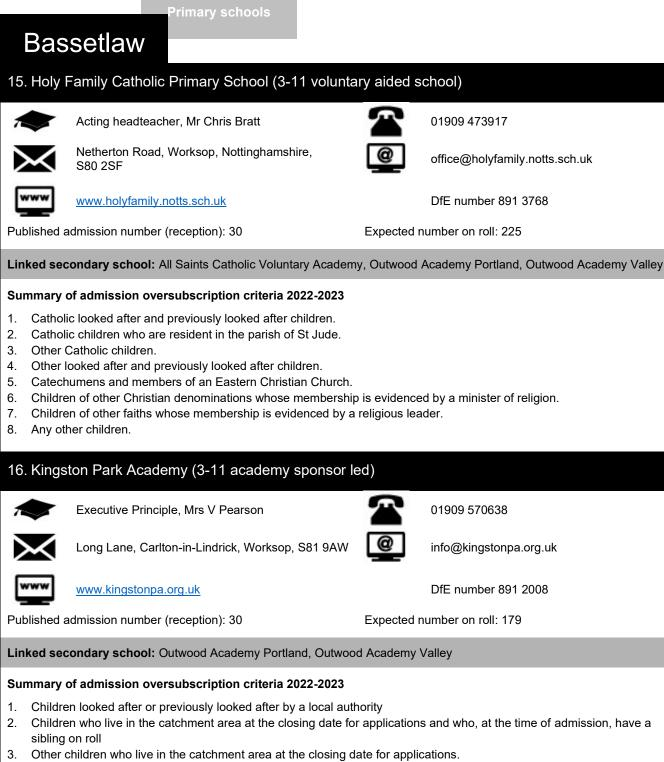
Summary of admission oversubscription criteria 2022-2023

- 1. Looked after children and previously looked after children.
- 2. Children with a sibling attending the school at the time of admission.
- Children whose parent/carer is a practicing member of the Church of England. 3.
- 4. Children whose parent/carer is a practising member of any other Christian denomination.
- 5. All other children

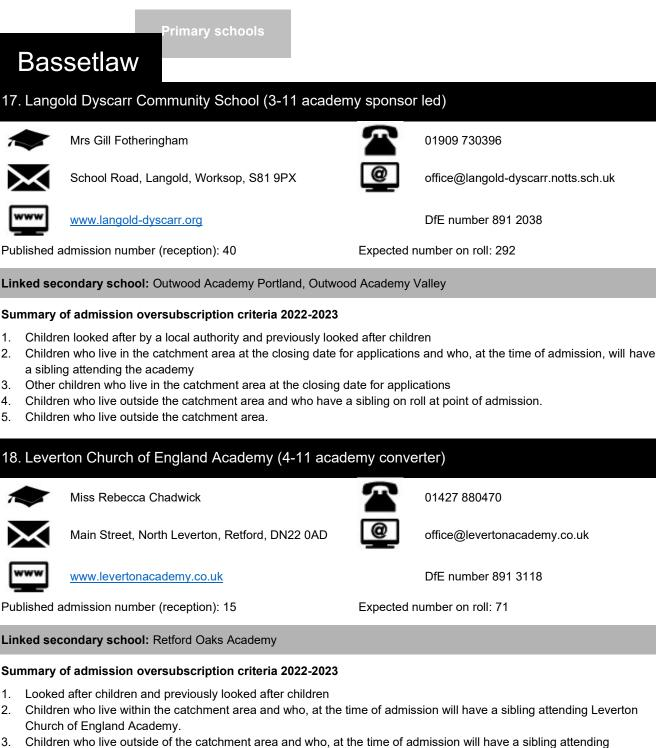
2.

3. 4.

5.



- 4. Children who live outside the catchment area and who, at the time of admission, have a sibling* on roll
- 5. Other children who live outside the catchment area



- 3. 4
- 5. Children who live outside the catchment area.

18. Leverton Church of England Academy (4-11 academy converter)

2.

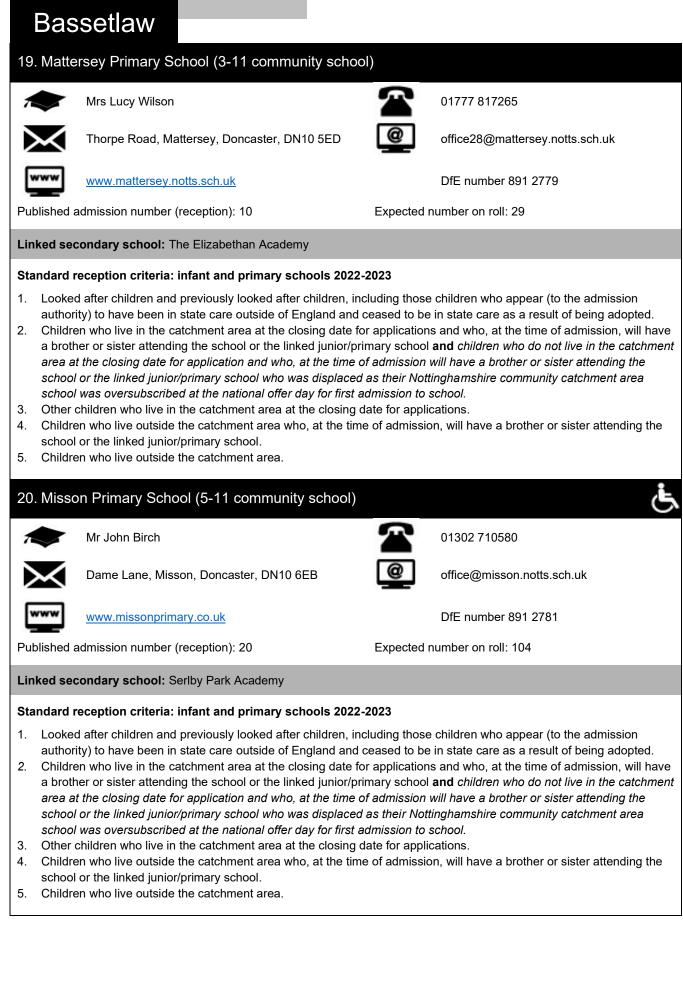
Miss Rebecca Chadwick

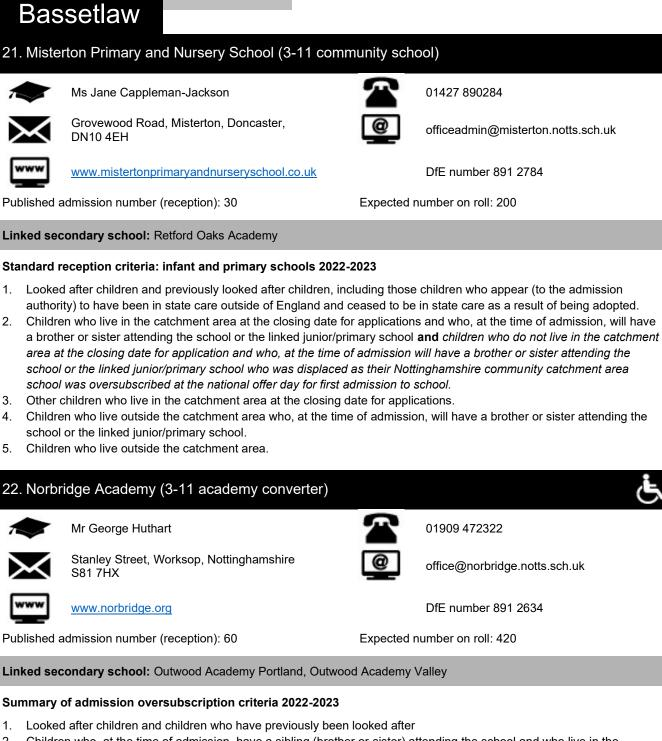
www.levertonacademy.co.uk

Linked secondary school: Retford Oaks Academy

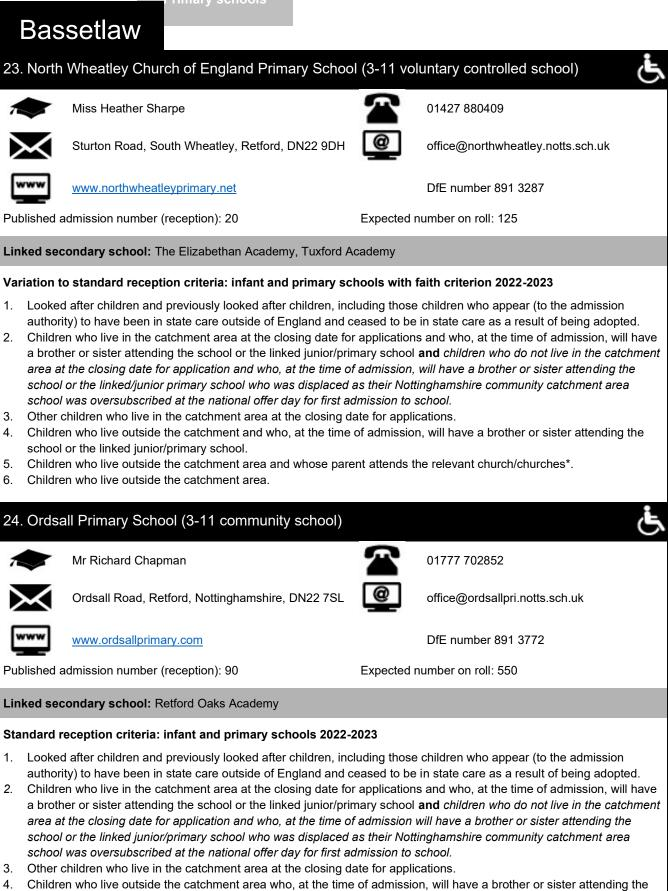
Summary of admission oversubscription criteria 2022-2023

- 1. Looked after children and previously looked after children
- 2. Children who live within the catchment area and who, at the time of admission will have a sibling attending Leverton Church of England Academy.
- 3. Children who live outside of the catchment area and who, at the time of admission will have a sibling attending Leverton Church of England Academy.
- 4. Children who live inside the catchment area.
- 5. Children who live outside of the catchment area and whose parent or carer regularly attend the 'churches of the Levertons'. Parent/Carer applying under this criterion must also complete the supplementary admission form. In determining faith admission applications priority is given to children who have worshipped regularly with their parent/carer (at least monthly for at least the previous year) at the 'churches of the Levertons'.





- 2. Children who, at the time of admission, have a sibling (brother or sister) attending the school and who live in the catchment area
- Children who live in the catchment area and attend the Norbridge Academy Nursery 3.
- 4. Other children who live in the catchment area at the closing date for applications
- Children who live outside the catchment area and who, at the time of admission, have a sibling (brother or sister) 5. attending the school
- Children whose parents have worked at the Academy for at least two years who are not included in the above criteria 6.
- 7. Children who live outside the catchment area but who attend the Norbridge Academy Nursery
- Other children who live outside the catchment area 8.



school or the linked junior/primary school.5. Children who live outside the catchment area.

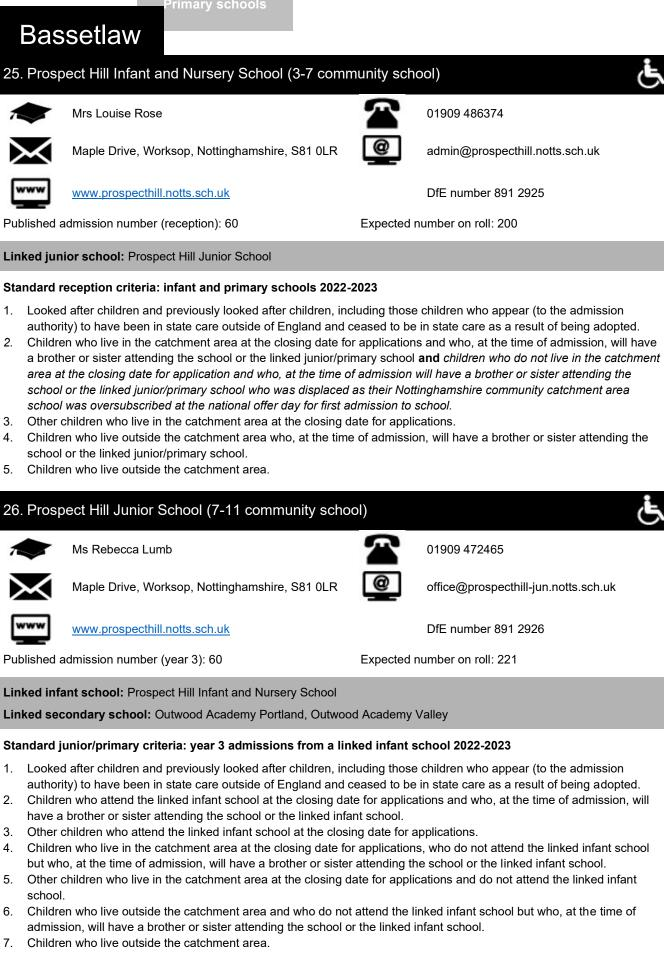
2.

5

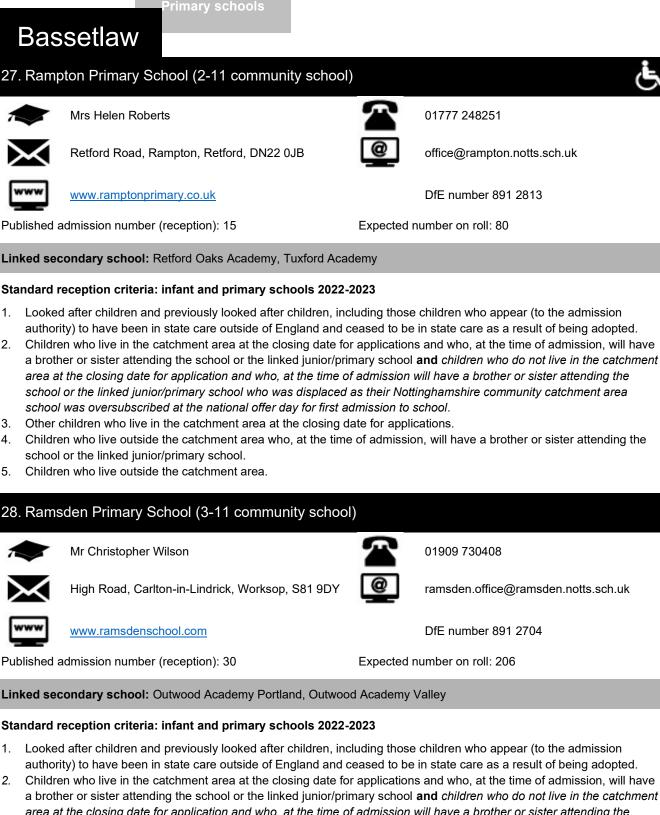
2.

6.

7.



15



- area at the closing date for application and who, at the time of admission will have a brother or sister attending the school or the linked junior/primary school who was displaced as their Nottinghamshire community catchment area school was oversubscribed at the national offer day for first admission to school.
- Other children who live in the catchment area at the closing date for applications. 3.
- 4. Children who live outside the catchment area who, at the time of admission, will have a brother or sister attending the school or the linked junior/primary school.
- 5. Children who live outside the catchment area.



office@rampton.notts.sch.uk

Linked secondary school: Retford Oaks Academy, Tuxford Academy

Standard reception criteria: infant and primary schools 2022-2023

- Looked after children and previously looked after children, including those children who appear (to the admission authority) to have been in state care outside of England and ceased to be in state care as a result of being adopted.
- 2. Children who live in the catchment area at the closing date for applications and who, at the time of admission, will have a brother or sister attending the school or the linked junior/primary school and children who do not live in the catchment area at the closing date for application and who, at the time of admission will have a brother or sister attending the school or the linked junior/primary school who was displaced as their Nottinghamshire community catchment area
- 3.
- 4. Children who live outside the catchment area who, at the time of admission, will have a brother or sister attending the
- 5.

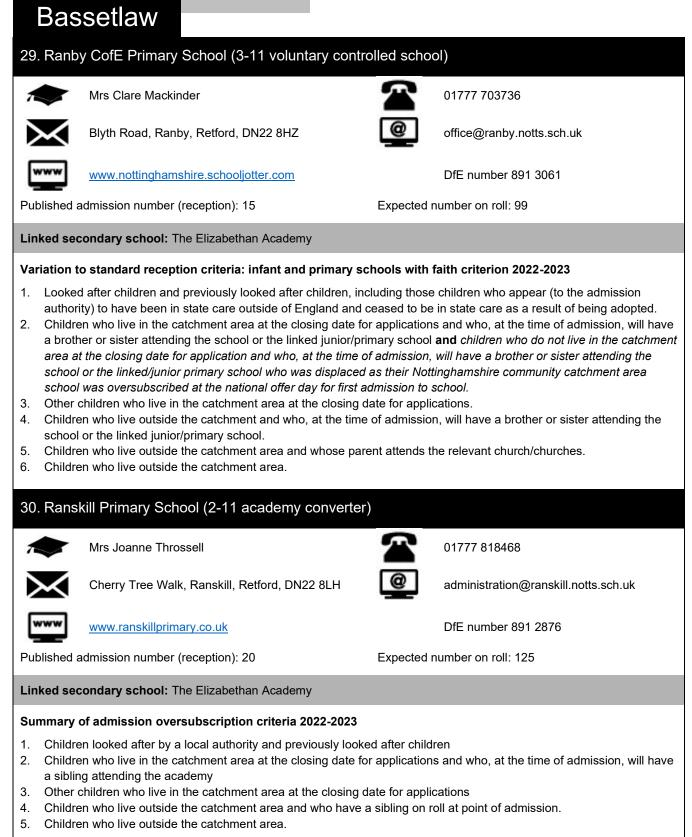
28. Ramsden Primary School (3-11 community school)

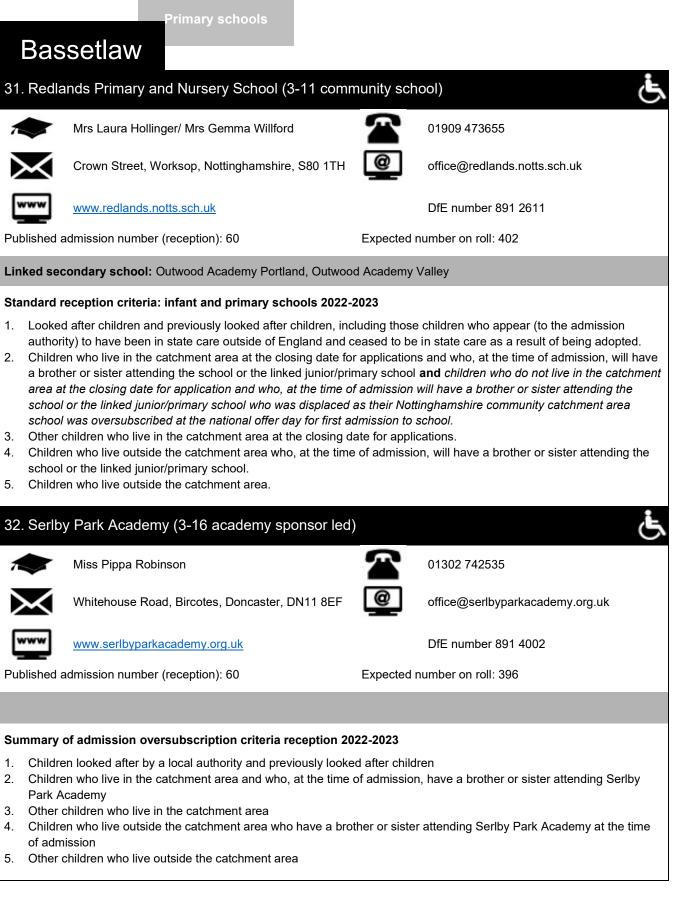


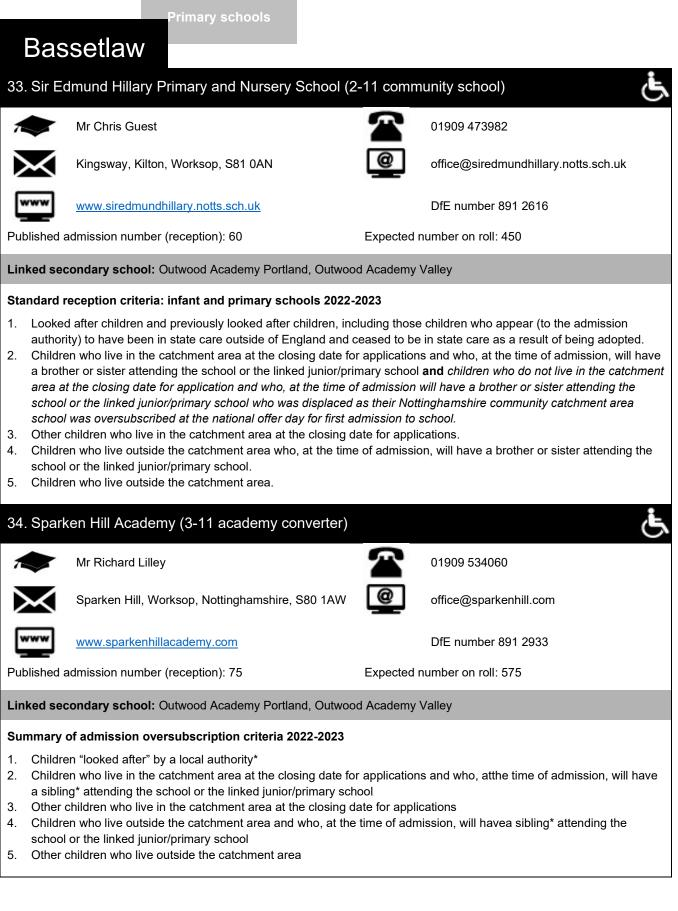
2.

ramsden.office@ramsden.notts.sch.uk

Standard reception criteria: infant and primary schools 2022-2023





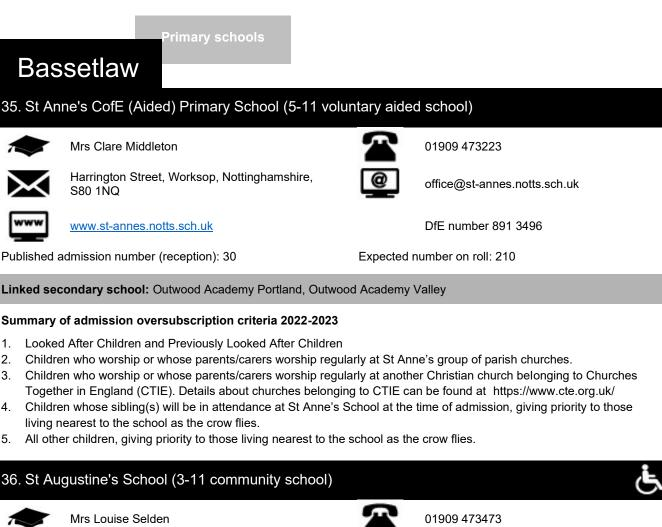


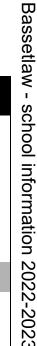
Harrington Street, Worksop, Nottinghamshire,

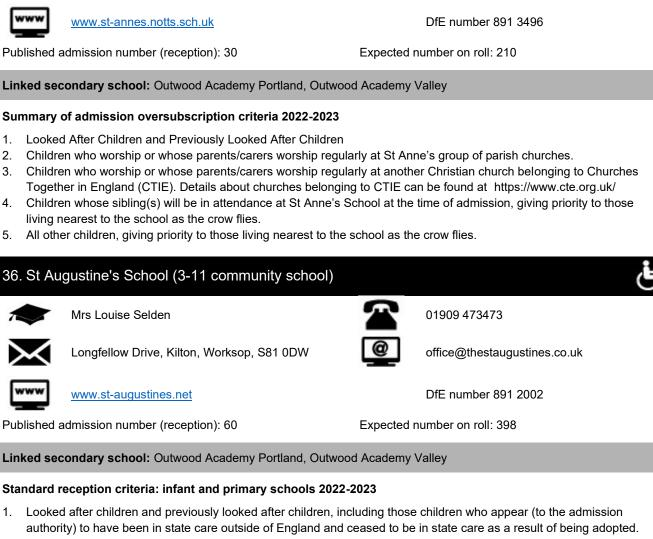
Bassetlaw

Mrs Clare Middleton

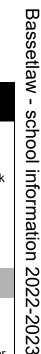
S80 1NQ







- 2. Children who live in the catchment area at the closing date for applications and who, at the time of admission, will have a brother or sister attending the school or the linked junior/primary school and children who do not live in the catchment area at the closing date for application and who, at the time of admission will have a brother or sister attending the school or the linked junior/primary school who was displaced as their Nottinghamshire community catchment area school was oversubscribed at the national offer day for first admission to school.
- 3. Other children who live in the catchment area at the closing date for applications.
- 4. Children who live outside the catchment area who, at the time of admission, will have a brother or sister attending the school or the linked junior/primary school.
- Children who live outside the catchment area. 5.



37. St John's CofE Academy (5-11 academy converter)

www.stjohnsworksop.co.uk



Mr Gez Rizzo

 \times

Raymoth Lane, Worksop, Nottinghamshire, S81 7LU



01909 481540



schooloffice@stjohnsworksop.snmat.org.uk

DfE number 891 3055

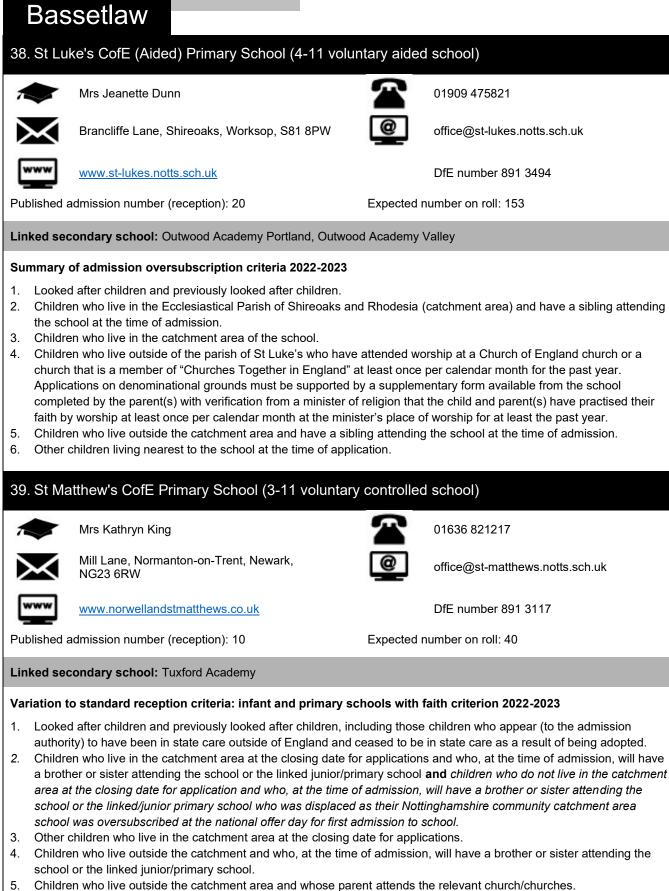
Published admission number (reception): 60

Expected number on roll: 420

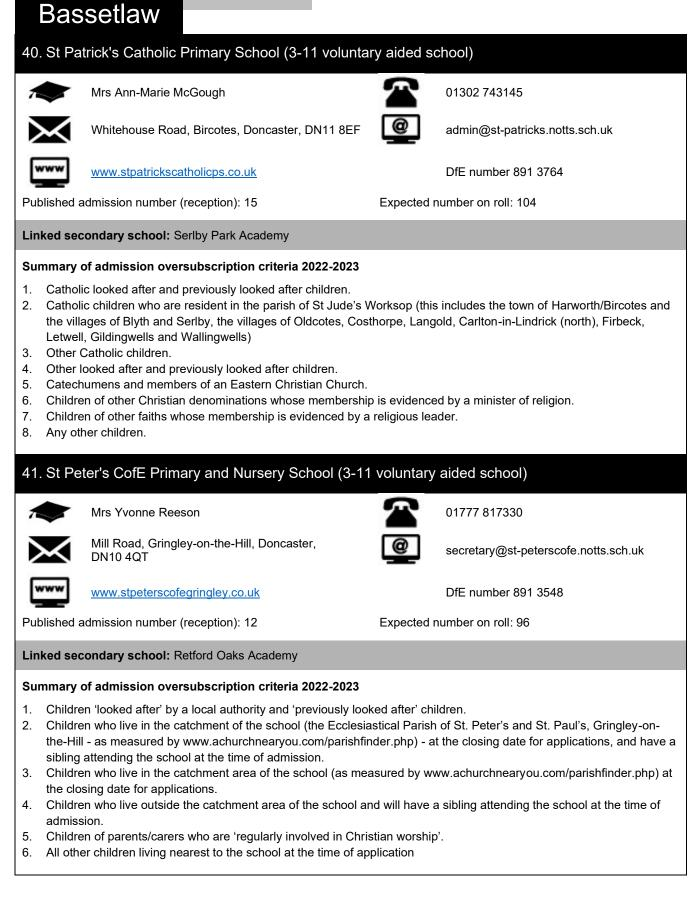
Linked secondary school: Outwood Academy Portland, Outwood Academy Valley

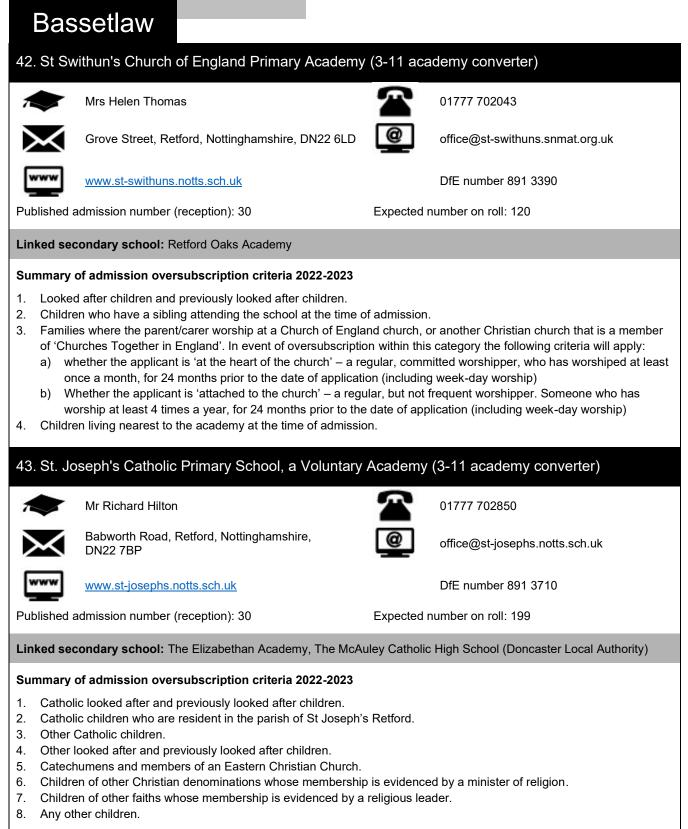
Summary of admission oversubscription criteria 2022-2023

- 1. Children looked after by a local authority and previously looked after children.
- 2. Children living in catchment at the closing date for applications and who, at the time of admission, will have a brother or sister attending the school.
- 3. Children living in catchment, whose parent(s) is a regular worshipping member of the Church of England and part of the congregation at Christ Church, Worksop, who has attended at least once a month, every month, for a year, immediately prior to the date of application.
- 4. Children living in catchment, whose parent(s) is a regular worshipping member of a Church within the "Churches Together in England", who has attended at least once a month every month, for a year, immediately prior to the date of application;
- 5. Other children who live in the catchment area at the closing date for application.
- 6. Children living out of catchment, who at the closing date for applications and who, at the time of admission, will have a brother or sister attending the school.
- 7. Children who do not meet any of criteria 1-6, but are on roll in the academy's F1 setting, at the closing date for applications to reception.
- 8. Children whose parent(s) is a regular worshipping member of a Church within the "Churches Together in England", who has attended at least once a month every month, for a year, immediately prior to the date of application;
- 9. Other children.



- 5. Children who live outside the catchment area and whose parent attends
- 6. Children who live outside the catchment area.





Church Street, Sturton-le-Steeple, Retford,

Summary of admission oversubscription criteria 2022-2023

Looked after children and previously looked after children

church that is a member of "Churches Together in England".

Portland Place, Sutton-Cum-Lound, Retford,

Bassetlaw

Mr Mark Elliott

www.sturton.notts.sch.uk

Published admission number (reception): 15

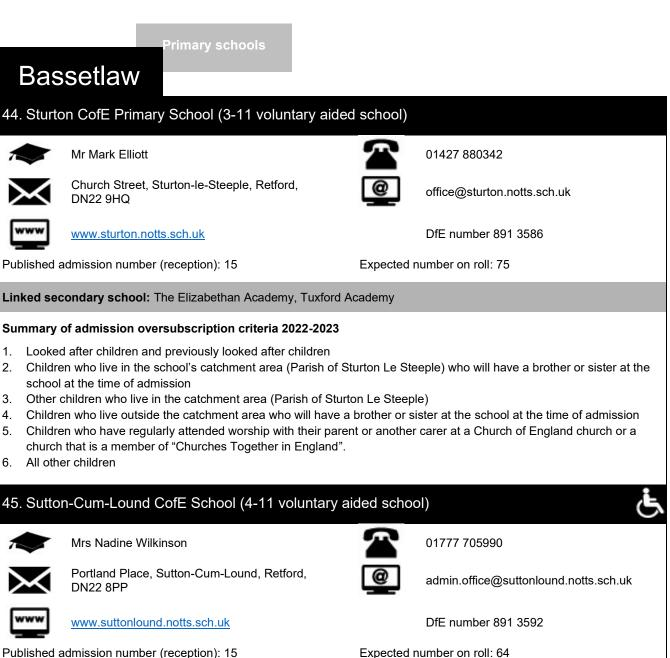
school at the time of admission

6. All other children

DN22 9HQ

1.

2.



www.suttonlound.notts.sch.uk

Published admission number (reception): 15

Mrs Nadine Wilkinson

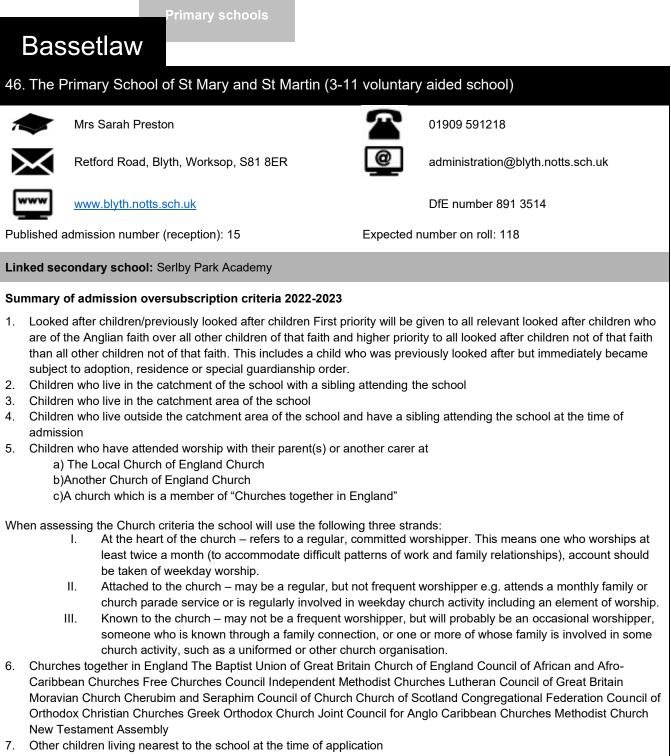
DN22 8PP

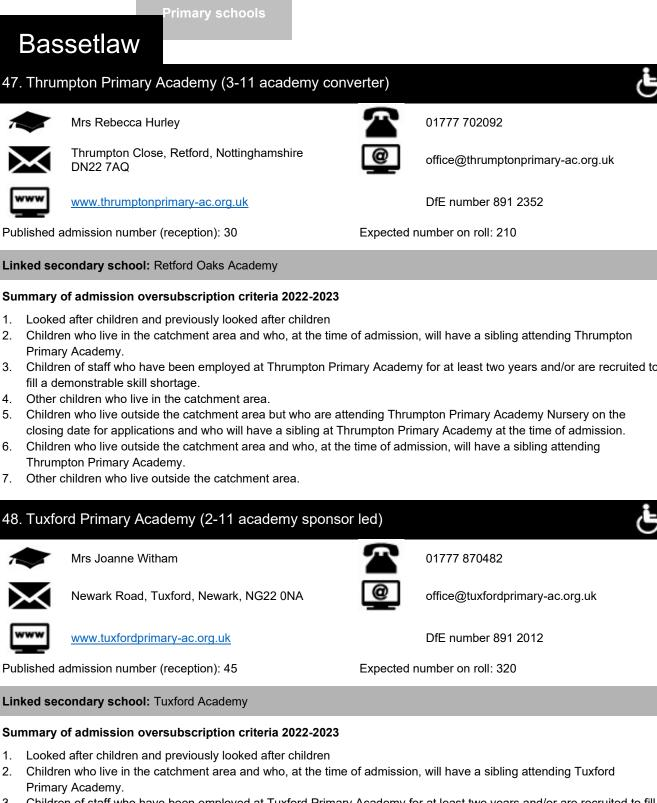
Expected number on roll: 64

Linked secondary school: The Elizabethan Academy

Summary of admission oversubscription criteria 2022-2023

- 1. Looked after children and previously looked after children.
- Children who have a sibling attending the school. 2
- Children whose parents/carers worship at least once a month for a period of 12 months ending with the date of the 3 applications at:
 - a) St Bartholomew's Church, Sutton cum Lound
 - b) Another Church of England Church
 - c) A Church which is a memeber of 'Churches together in England'
- 4 Children who live nearest to the school.





- Primary Academy. 3. Children of staff who have been employed at Tuxford Primary Academy for at least two years and/or are recruited to fill a demonstrable skill shortage.
- 4. Other children who live in the catchment area.
- Children who live outside the catchment area and who, at the time of admission, will have a sibling attending Tuxford 5. Primary Academy.
- Other children who live outside the catchment area. 6.

Linked secondary school: Retford Oaks Academy

DN227AQ

Summary of admission oversubscription criteria 2022-2023

- 1. Looked after children and previously looked after children
- Children who live in the catchment area and who, at the time of admission, will have a sibling attending Thrumpton 2. Primary Academy.
- 3. Children of staff who have been employed at Thrumpton Primary Academy for at least two years and/or are recruited to fill a demonstrable skill shortage.
- 4. Other children who live in the catchment area.
- 5. Children who live outside the catchment area but who are attending Thrumpton Primary Academy Nursery on the closing date for applications and who will have a sibling at Thrumpton Primary Academy at the time of admission.
- Children who live outside the catchment area and who, at the time of admission, will have a sibling attending 6. Thrumpton Primary Academy.
- 7. Other children who live outside the catchment area.

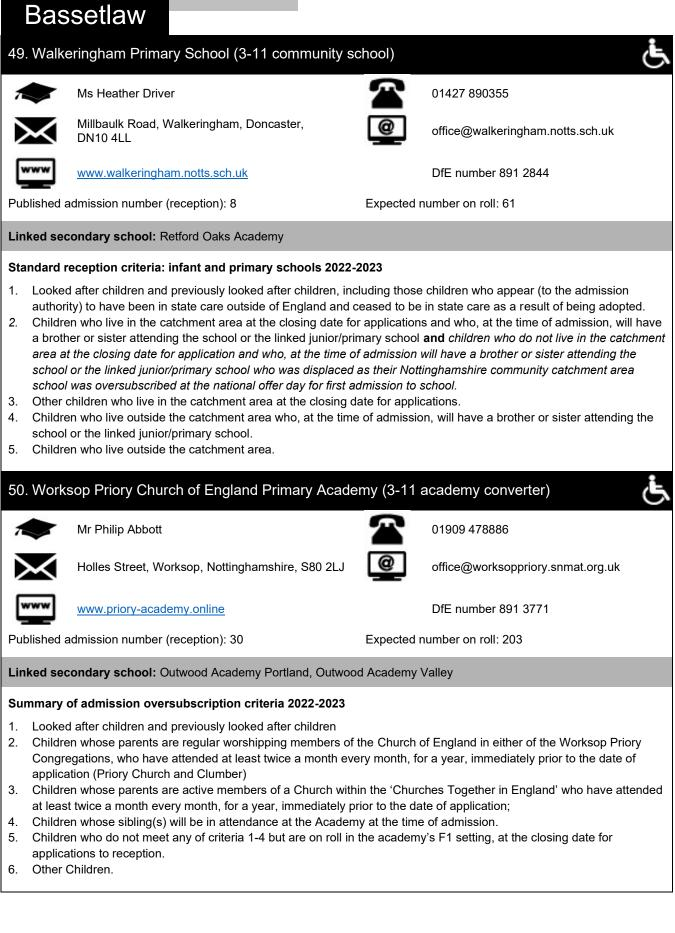
48. Tuxford Primary Academy (2-11 academy sponsor led)



Mrs Joanne Witham

Newark Road, Tuxford, Newark, NG22 0NA





Bassetlaw

First admission allocation summary - applications for reception places 2021-2022 For academy, foundation, studio and voluntary aided schools which were oversubscribed, it is not possible to list the criterion under which each application was granted or refused as the criteria for each of these schools are different and are applied by the individual admission authority. For details of how places were allocated against the oversubscription criteria, you should contact the school for further information. The information is based on national offer day 16 April 2021. (Published admission number = number of places available; no longer required = higher preference has been offered)

Besknahm Primary School 18 15 7 0 2 0 0 333 0 11 0 Cart Hill Primary Academy 199 30 30 0					Admission oversubscription criteria													
BeakingAm Primary School 18 15 7 0 2 0 1 0 </th <th></th> <th>Total</th> <th></th> <th>Total</th> <th></th> <th></th> <th>ial circu</th> <th></th> <th></th> <th></th> <th></th> <th></th> <th></th> <th></th> <th>distance of last place offered</th> <th>Total</th> <th></th> <th>alternative</th>		Total		Total			ial circu								distance of last place offered	Total		alternative
Bracken Law Primary Assem 199 30 <th< th=""><th>School</th><th>preferences</th><th>number</th><th>Allocated</th><th>SEN</th><th>1</th><th>nces</th><th>2</th><th>3</th><th>4</th><th>5</th><th>6</th><th>7</th><th>8</th><th>(miles)</th><th>refused</th><th>required</th><th>offer</th></th<>	School	preferences	number	Allocated	SEN	1	nces	2	3	4	5	6	7	8	(miles)	refused	required	offer
Cart Hill Primary and Musers School 51 45 26 0	Beckingham Primary School	18	15	7	0	2	0	0								0	11	0
Clarboroub Primary School 47 30 26 0 0 0 5 3 35 0 272 7 12 0 Cuchens CoCE Primary School 18 15 8 0 0 0 1 0 0 1 0 0 44.33 0 10 0 2 1 0 0 44.33 0 10 <	Bracken Lane Primary Academy	109	30	30								Γ			0.58	6	73	0
Cucknet Cole Primary School 33 20 20 0 1 0 0 1 0 0 0 2712 7 12 0 Durhamon, Tremary School 43 30 19 0 0 0 2 2 7 10 0 3.33 0 2.44 0 East Markin Primary School 44 6 0	Carr Hill Primary and Nursery School	51	45	26	0	0	0	0	10	9	3	4	0	0	0.897	0	25	0
Cucknet Cole Primary School 33 20 20 0 1 0 0 1 0 0 0 2712 7 12 0 Durhamon, Tremary School 43 30 19 0 0 0 2 2 7 10 0 3.33 0 2.44 0 East Markin Primary School 44 6 0	Clarborough Primary School	47	30	26	0	0	0	0	5	3	3	15	0	0	8.68	0	21	0
East Matham Primary School 43 30 19 0 0 0 1 2 2 1 0 0 333 0 24 0 Exerted Primary School 36 15 15 0 0 0 0 0 1 4 0 348 0 6 0 Sametor CEF (Added) Primary School 30 30 0 0 0 7 13 6 1 0 0 2383 0 40 0 Sametor CEF (Added) Primary School 38 45 28 0 1 0 0 0 0 0 0 0 0 0 0 0 0 0 0 0 0 0 12 0 0 0 0 11 0 0 0 0 0 12 0 0 0 0 0 0 0 0 0 0 0 0 0	Cuckney CofE Primary School	39	20	20	0	1	0	0	3	1	9	0	6	0	2.712	7	12	0
Elkestery (Primary and Musery School 14 15 8 0 0 0 0 0 0 34 0 6 0 Gamston Coff, [Added] Primary School 54 15 16 4 6 2 0 0 363 0 40 0 Gamston Coff, [Added] Primary School 14 25 10 - 7 16 6 0	Dunham-on-Trent CofE Primary School	18	15	8	0	0	0	0	2	2				0	4.433	0	10	0
Eventon Primary School 36 15 15 0 0 4 6 2 3 0 1315 6 15 0 Garston CoE (Idde) Primary School 90 30 30 0 0 0 7 13 6 4 0 0.283 3 57 0 Hagonfield Frimary School 38 45 28 0 1 0 13 8 4 0 0.6.081 0 10 0 Hayorth CoE Academy 39 30 26 - - - 7 45 0 17 0 Kingston Park Academy 35 30 24 - - - 4 0 0 0.00 11 2 0 10 0 0 0 12 2 4 4 4 4 4 4 0 0 0 10 0 0 0 10 10 0 10	East Markham Primary School	43	30	19	0	0	0	0	8	2	2	7	0	0	8.383	0	24	0
Eventon Primary School 36 15 15 0 0 4 6 2 3 0 1315 6 15 0 Garston CoE (Idde) Primary School 90 30 30 0 0 0 7 13 6 4 0 0.283 3 57 0 Hagonfield Frimary School 38 45 28 0 1 0 13 8 4 0 0.6.081 0 10 0 Hayorth CoE Academy 39 30 26 - - - 7 45 0 17 0 Kingston Park Academy 35 30 24 - - - 4 0 0 0.00 11 2 0 10 0 0 0 12 2 4 4 4 4 4 4 0 0 0 10 0 0 0 10 10 0 10	Elkesley Primary and Nursery School	14	15	8	0	0	0	0	0	5	0	3	0	0	3.4	0	6	0
Gateford Park Primary School 90 30 30 0 0 0 7 13 6 4 0 0 0 27 0 Halcrocht Irinary and Nursery School 38 45 28 0 1 0 0 13 1 4 0 6.081 0 10 0 Halcrocht Irinary School 42 30 25 0 1 0 1 1 4 0 7.454 0 17 0 Kingston Park Academy 35 30 24 0 0 0 0 1 1 0 0.066 0 13 2 Langold Dursart Community School 47 40 38 0 0 0 1 1 0 0 0 13 2 0 14 0 0 0 0 0 0 0 0 0 0 0 0 0 0 0 0	Everton Primary School	36	15	15	0	0	0	0								6	15	0
Hagonfields Primary and Nursery School 14 25 10 10 13 1 10 0 4 0 Harvorth for and Nursery School 38 45 28 0 1 0 0 16 0 16 0 7.425 0 17 0 Chard Top Fark Academy 35 30 24 0 0 0 0 0.468 0 13 9 1 0.408 0 13 2 Leverton Church of England Academy 15 20 5 0	Gamston CofE (Aided) Primary School	54	15	14								Γ			3.963	0	40	0
Hagonfields Primary and Nursery School 14 25 10 10 13 1 10 0 4 0 Harvorth for and Nursery School 38 45 28 0 1 0 0 16 0 16 0 7.425 0 17 0 Chard Top Fark Academy 35 30 24 0 0 0 0 0.468 0 13 9 1 0.408 0 13 2 Leverton Church of England Academy 15 20 5 0	Gateford Park Primary School	90	30	30	0	0	0	0	7	13	6	4	0	0	0.283	3	57	0
Halloroth Irlant and Mussers School 38 45 28 0 1 0 0 6.081 0 10 0 Halvorth Coff Academu 33 30 26<	Haggonfields Primary and Nursery School	14	25	10											1.2	0	4	0
Harworth Coff Anademu 33 30 26 26 26 27 7425 0 15 2 Half Famil Cahole Primary School 42 30 26<	Hallcroft Infant and Nursery School				0	1	0	0	13	9	1	4	0	0		0		Ö
Holt Family Catholic Primary School 42 30 25 1 1 7.464 0 17 0 Langeld Duscar Community School 47 40 38 4 4 4.254 0 11 2 Langeld Duscar Community School 13 10 2 0 0 0 1 1 0 0.406 0 0 Matersey Finang School 13 10 2 0 0 0 1 1 0 0 0.551 0 11 0 Matersey Finang School 24 30 16 0 0 0 1 1 0 0 0.551 0 11 0	Harworth CofE Academy										Ĺ	Ĺ				Ö		2
Singson Park Academy 35 30 24 Image Park Academy 10 0.406 0 13 2 Leverton Church of England Academy 15 20 5 Image Park Academy 16 24.46 0 10 0 0 0 0 0 1 1 0	Holu Familu Catholic Primaru School		30	25								\top		\square	7.464	0	17	0
Langeld Dissart Communiti School 47 40 38 Image School 1 4254 0 11 2 Mattersey Primary School 13 10 2 0 0 0 1 1 0			30			\square						\top		\square	0.406	0	13	2
MattersetPrimantSchool 13 10 2 0 0 1 1 0 0.551 0 11 0 Misson Primart School 24 20 16 0 3 1 1 2 0 1.400 0 3.51 0 0 0.551 0 1 2 0 0.400 0	Langold Duscarr Community School					\square						\top	\square	\square		0		
MattersetPrimantSchool 13 10 2 0 0 1 1 0 0.551 0 11 0 Misson Primart School 24 20 16 0 3 1 1 2 0 1.400 0 3.51 0 0 0.551 0 1 2 0 0.400 0						\vdash			+	\vdash	\vdash	\vdash	\vdash	\vdash		0	10	0
Misson Primary School 13 20 10 0 3 1 1 1 1 0 0 4.408 0 3 0 Misterton Primary and Nursery School 24 30 18 0 0 0 5 10 1 0 0 0.884 0 8 0 North Meadleq Church of England Primary School 31 20 14 0 0 0 1					0	0	0	0	1	1	0	0	0	0		0		0
Misterion Primary and Nursery School 24 30 16 0 0 0 5 10 1 0 0 0 88 0 Norbidge Academy 175 60 60 0 0 0 1 1 1 2 7.388 0 117 2 Ordsall Primary School 110 90 76 0 0 0 1 1 1 2 0 4.768 0 177 0 Ordsall Primary School 110 90 76 0 0 0 0 1 1 0 2.0 4.788 0 177 0 Ramptone Trimary School 8 15 4 0 0 0 0 1 1 0 2.0 3.558 12 34 0 Ramb Cofe Frimary School 58 15 15 0 0 0 0 1 1 0 2.356 0 4 0 Ramby Cofe Frimary School 30 20 0 0 0 1<																		0
Norbridge Academy 175 60 60 1																		0
North Vhreatley Chruch of England Primary School 31 20 14 0 0 0 1 1 9 1 2 0 4788 0 177 0 Ordsall Primary School 110 90 76 0 0 0 1 1 9 1 2 0 4788 0 17 0 Prospect Hill Infant and Nursery School 8 15 4 0 0 0 1 1 0 2 0 55 1 Ramsden Primary School 76 30 30 0 0 0 0 1 1 0 2 3255 0 4 0 Ranskin Primary School 58 15 15 0 0 0 0 1 6 0 2346 8 35 0 Realdand Primary and Nursery School 115 60 50 0 0 0 1 0 1 0 3						Ľ		-	1	1		†	1 ·	1 ·		0		2
Ordsall Primary School 110 90 76 0 0 0 11 0 183.447 0 35 1 Prospect Hill Infant and Nursery School 107 60 53 0 0 0 5 17 16 14 0 0 62.3 0 655 1 Rampton Primary School 76 30 30 0 0 0 1 1 0 2 0 0 2.355 0 4 0 Ranskill Primary School 58 15 15 0 0 0 0 1 4 0 0 0.3672 2 8 0 Redlands Primary and Nursery School 115 60 50 0 0 0 0 10 12 14 0 0 8.831 0 30 2 8 0 Sitedmund Hillary Primary and Nursery School 73 60 45 0 0 0 10 12 11 0 8.831 0 30 2 0 30			20		0	0	0	0	1	1	9	1	2	0		Ö	17	0
Prospect HillInfant and Nursery School 107 60 53 0 0 0 0 5 1 6 1 0 6 2 0 555 1 Ramsden Primary School 8 15 4 0 0 0 0 0 1 1 0 2 0 6 2 0 4 0 Ramsden Primary School 56 15 15 0 0 0 0 0 1 1 0 2 7 0 6 0 2.946 8 35 0 Ranskill Primary School 30 20 20 </td <td></td> <td></td> <td>90</td> <td>76</td> <td>Ō</td> <td>Ō</td> <td>Ō</td> <td>Ō</td> <td>21</td> <td>37</td> <td></td> <td></td> <td>Ō</td> <td>Ō</td> <td></td> <td>Ö</td> <td>35</td> <td>1</td>			90	76	Ō	Ō	Ō	Ō	21	37			Ō	Ō		Ö	35	1
Brampton Primary School 8 15 4 0 0 0 1 1 0 2 0 0 39255 0 4 0 Rampdooff Primary School 76 30 30 0 0 0 0 10 14 6 0 0 5508 12 34 0 Ranby Coff Primary School 30 20 20 20 20 20 20 20 20 3672 2 8 0 Redands Primary School 115 60 50 0 0 0 12 12 14 0 1007 0 65 0 Settly Park Academy 60 60 45 0 0 0 10 12 11 0 8.831 0 30 20 2 36 2 0 10 12 11 0 8.833 0 30 30 20 2 0 10																		1
Ramsden Primary School 76 30 30 0 0 0 10 14 6 0 0 5508 12 34 0 Rankyll Crife Primary School 36 15 15 0 0 0 2 7 0 6 0 2.946 8 35 0 Ranskill Primary School 30 20 20 - - 0 0 0 10.14 6 0 2.946 8 35 0 Redlands Primary and Nursery School 115 60 50 0 0 0 12 12 12 14 0 0 10.00 10.00 10.00 10.00 10.00 10.00 0 10.00 0 10.00 0 10.00 0 10.00 0 10.00 0 10.00 10.00 10.00 10.00 10.00 10.00 10.00 10.00 10.00 10.00 10.00 10.00 10.00 <td< td=""><td></td><td></td><td></td><td></td><td></td><td>Ō</td><td>1 Ö</td><td></td><td>1 î</td><td>1</td><td>0</td><td>2</td><td>Ō</td><td>Ō</td><td></td><td>0</td><td></td><td>0</td></td<>						Ō	1 Ö		1 î	1	0	2	Ō	Ō		0		0
Ranby CofE Primary School 58 15 15 0 0 0 0 0 0 0 2 7 0 6 0 2.946 8 35 0 Ranskill Primary School 30 20 20 0 0 0 12 12 12 14 0 0 10.107 0 65 0 Seriby Park Academy 60 60 45 0 0 0 12 12 12 14 0 0 10.107 0 65 0 Seriby Park Academy 60 60 45 0 0 0 10 12 11 0 8.831 0 30 2 0 15 0 0 15 0 12 14 10 18.25 0 25 0 0 14 10 14 10 14 10 14 10 14 10 14 10 14 10 14 10 14 10 14 0 14 0 14 <t< td=""><td></td><td></td><td></td><td></td><td></td><td></td><td></td><td>Ō</td><td></td><td></td><td></td><td></td><td></td><td></td><td></td><td></td><td></td><td>0</td></t<>								Ō										0
Ranskill Primary School 30 20 20 20 20 20 20 20 3672 2 8 0 Redlands Primary and Nursery School 115 60 50 0 0 0 0 12							Ō	Ō										0
Redlands Primary and Nursery School 115 60 50 0 0 0 12 12 12 12 14 0 0 10.07 0 65 0 Serlby Park Academy 60 60 45 - - - 9.62 0 15 0 Sir Edmund Hillary Primary and Nursery School 73 60 45 - - 9.62 0 15 0 Sparken Hill Academy 104 75 70 - - 8.53 0 34 0 St Anne's CofE (Aided) Primary School 53 30 28 - - 8.53 0 32 0 St Joseph's Catholic Primary and Nursery School 81 75 49 0 1 0 0 17 14 0 7.37 10 81 0 St Joseph's Catholic Primary, a Voluntary Academy 78 30 30 - - 0 0.737 10 81 0					-	Ľ	-	-	1	-		Ľ	1 ·	Ľ				0
Seriby Park Academy 60 60 45 60 60 45 60 60 60 45 60 60 60 60 60 60 45 0 0 0 0 10 12 11 0 8.831 0 300 2 Sparken Hill Academy 104 75 70 60 45 0 0 0 10 12 11 0 8.831 0 30 2 St Anne's CofE (Aided) Primary School 53 30 28 60 10 0 17 14 10 7 0 0 11.49 0 32 0 St Augustine's School 81 75 49 0 1 0 0 17 14 10 7 0 0 11.49 0 32 0 St John's CofE Academy 78 30 30 30 2 0 0 0 11.19 0					0	0	0	0	12	12	12	14	0	0				0
Sir Edmund Hillary Primary and Nursery School 73 60 45 0 0 0 10 12 11 0 0 8831 0 30 2 Sparken Hill Academy 104 75 70 70 70 853 0 34 0 St Anne's CofE (Aided) Primary School 53 30 28 10 0 1141 10 12 11 0 0 32 0 St Augustine's School 81 75 49 0 1 0 0 71 14 10 7 0 1149 0 32 0 St John's CofE Academy 151 60 60 1 0 0 77 10 81 0 St John's CofE Academy 78 30 30 20 20 0 0.535 7 41 0 St Matthew's CofE Primary School 36 20 22 0 0 0 0 1131 0 6 0 St Matthew's CofE Primary School 29 15					-	Ľ	-	-	1	<u> </u>		1.	Ľ	Ľ		Ö		0
Sparken Hill Academy 104 75 70 1 0 0 1 0 0 1 0 0 1 0 0 1 0 0 1 0 0 1 0 0 1 0 0 1 0 0 1 0 0 1 0 0 1 0 0 1 0 0 1 0 0 1 0 1 0 1 0 1 0 1 0 1 0 1 <td></td> <td></td> <td></td> <td></td> <td>0</td> <td>0</td> <td>0</td> <td>0</td> <td>10</td> <td>10</td> <td>12</td> <td>11</td> <td>0</td> <td>0</td> <td></td> <td></td> <td></td> <td>2</td>					0	0	0	0	10	10	12	11	0	0				2
St Anne's CofE (Aided) Primary School 53 30 28 0 1 0 1.925 0 25 0 St Augustine's School 81 75 49 0 1 0 0 17 14 10 7 0 0 1.49 0 32 0 St John's CofE Academy 151 60 60 0 1 0 17 14 10 7 0 0 1.49 0 32 0 St Joseph's Catholic Primary, a Voluntary Academy 78 30 30 0 0 0.535 7 41 0 St Luke's CofE (Aided) Primary School 36 20 22 0 0 0 0 114 0 St Patrick's Catholic Primary School 29 15 9 0 0 0 0 0 1132 0 13 0 St Patrick's Catholic Primary School 20 12 7 0 0 0 1132 0 13 0 St Swithun's Church of England Primary Academy 23 <td></td> <td></td> <td></td> <td></td> <td>-</td> <td>Ľ</td> <td></td> <td>-</td> <td>1</td> <td>1</td> <td></td> <td>1</td> <td>Ľ</td> <td>Ľ</td> <td></td> <td></td> <td></td> <td></td>					-	Ľ		-	1	1		1	Ľ	Ľ				
St Augustine's School 81 75 49 0 1 0 0 17 14 10 7 0 0 1149 0 32 0 St John's Coff Academy 151 60 6						\vdash			+	<u> </u>		\vdash	\vdash	\vdash		Ö		Ő
St John's CofE Academy 151 60 60 0 0 0.737 10 81 0 St Joseph's Catholic Primary, a Voluntary Academy 78 30 30 0 0.535 7 41 0 St Luke's CofE (Aided) Primary School 36 20 22 0 0 0 0 0 0.535 7 41 0 St Matthew's CofE Primary 8 10 2 0 0 0 0 0 0 1191 0 6 0 St Patrick's Catholic Primary School 29 15 9 0 0 0 0 0 0.527 0 20 0 St Patrick's Catholic Primary School 20 12 7 0 0 0.566 113 0 St Withun's Church of England Primary Academy 23 30 13 0 2.822 0 100 0 Stuton-core Primary School 22 15 12 0 2.822 0 16 0 Stuton-core School 31 15 1					0	1	0	0	17	14	10	7	0	0		Ö		Ő
St Joseph's Catholic Primary, a Voluntary, Academy 78 30 30 0 0.535 7 41 0 St Luke's Coff [Aided] Primary School 36 20 22 0 0 0 0 0.535 7 41 0 St Matthew's Coff [Aided] Primary School 36 20 22 0 0 0 0 0 0 114 0 St Matthew's Coff [Primary School 29 15 9 0 0 0 0 0 0 1131 0 6 0 St Patrick's Catholic Primary School 29 15 9 0 0 0 0 0 1131 0 6 0 St Patrick's Catholic Primary School 20 12 7 0 0 0.566 0 12 2 St withon's Church of England Primary Academy 23 30 13 0 0 0.566 0 12 2 Stuttor coum-Lound Coff Eschool 31 15 15 2 2.429 0 10 0					-	†		- ·	1	<u> </u>	1.0	†	Ľ	Ľ				
St Luke's CofE (Aided) Primary School 36 20 22 0 0 0 2 0 0 0 11 0 6 0 St Matthew's CofE Primary School 29 15 9 0<						\vdash			+	<u> </u>		\vdash	\vdash	\vdash				Ő
St Matthew's CofE Primary 8 10 2 0 0 0 2 0 0 0 1191 0 6 0 St Patrick's Catholic Primary School 29 15 9 0 0 0 0 0.527 0 20 0 0 0 0.527 0 20 0 0 0 0.527 0 20 0 0 0 1132 0 13 0 0 0.527 0 20 0 0 0 13 0 0 0.526 0 12 2 2 0 13 0 0 0.566 0 12 2 2 2 2 10 0																		
St Patrick's Catholic Primary School 29 15 9 0 0.527 0 20 0 St Petrick's CotE Primary School 20 12 7 0 1132 0 13 0 St Swithun's Church of England Primary Academy 23 30 13 0 0.566 0 12 2 St Swithun's Church of England Primary Academy 22 15 12 0 0.566 0 12 2 Sutton CofE Primary School 22 15 12 0 0.566 0 10 0 Sutton-curn-Lound CofE School 31 15 15 0 0 2.822 0 16 0 The Primary School of St Mary and St Martin 20 15 15 0 0 0.523 9 83 0 Thwrpton Primary Academy 53 45 31 0 0 4.356 0 22 0 Walkeringham Primary School 21 8 8 0 0 4 2 0 0 113 0					0	0	0	0	0	2	0	0	0	0				
St Peter's CofE Primary School 20 12 7 13 0 St Swithun's Church of England Primary Academy 23 30 13 0 0.566 0 12 2 Sturton CofE Primary School 22 15 12 0 0.566 0 12 2 Sturton CofE Primary School 31 15 12 0 0 0 0 Stutton-coum-Lound CofE School 31 15 15 0 2.423 0 16 0 The Primary School of St Mary and St Martin 20 15 15 0 0 0.523 9 83 0 Thrumpton Primary Academy 122 30 30 0 0 0.523 9 83 0 Tuxford Primary School 21 8 8 0 0 0 4.356 0 22 0					-	Ľ		<u> </u>	Ť	<u> </u>	Ľ	ť	Ľ	Ľ				
St Swithun's Church of England Primary Academy 23 30 13 0 0 0.566 0 12 2 Sturton CoFE Primary School 22 15 12 0 0 2.429 0 10 0 Sutton-cum-Lound CoFE School 31 15 15 0 0 2.822 0 16 0 The Primary School of St Mary and St Martin 20 15 15 0 0 0.523 9 83 0 Thrumpton Primary Academy 122 30 30 0 0 0.523 9 83 0 Valkeringham Primary School 21 8 8 0 0 0 4 2 0 1.875 2 11 0																		•
Sturton CoFE Primary School 22 15 12 2 2423 0 10 0 Sutton-cum-Lound CoFE School 31 15 15 2 2822 0 16 0 The Primary School of St Mary and St Martin 20 15 15 2 2822 0 16 0 Thrumpton Primary Academy 122 30 30 2 0 0.523 9 83 0 Tusford Primary Academy 53 45 31 2 4.366 0 22 0 Walkeringham Primary School 21 8 8 0 0 0 4 2 0 1.875 2 11 0																		
Sutton-cum-Lound CofE School 31 15 15 15 2 2.822 0 16 0 The Primary School of St Mary and St Martin 20 15 15 15 15 15 7.036 3 20 0 Thrumpton Primary Academy 122 30 30 16 0.523 9 83 0 Turwford Primary Academy 53 45 31 16 4.366 0 22 0 Walkeringham Primary School 21 8 8 0 0 0 4 2 0 0 11 0																		
The Primary School of St Mary and St Martin 20 15 16 17 17 17 17 17 17 17 17 17 17 17 17 17 18 10 15 15 15 15 15 15 15 15 16 17 17 17 17 17 17 17 17 17 17 17 18 18 17 17 18 11 10																		
Thrumpton Primary Academy 122 30 30 Image: Constraint of the state of																		·
Tuxford Primary Academy 53 45 31 Image: Constraint of the state of the																		- ·
Walkeringham Primary School 21 8 8 0 0 0 0 4 2 0 2 0 0 1.875 2 11 0																		
					0	0	0	0	4	2	0	2	0	0				
	Worksop Priory Church of England Primary Academy	64	30	30		ť	· ·	L.	1	<u> </u>	Ľ	1	Ľ	ť	0.614	6	28	Ő

rimary schools

Bassetlaw

Infant to junior transfer (year 3) allocation summary - applications for year 3 places 2021-2022

For academy, foundation, studio and voluntary aided schools which were oversubscribed, it is not possible to list the criterion under which each application was granted or refused as the criteria for each of these schools are different and are applied by the individual admission authority. For details of how places were allocated against the oversubscription criteria, you should contact the school for further information. The information is based on national offer day 16 April 2021. (Published admission number = number of places available; no longer required = higher preference has been offered)

					Admission oversubscription criteria														
								Spec								Direct			
			Published					ial circu								distance of last place			Alterna
		Total	admission	Total				msta								offered	Total	No longer	tive
Area	School	preferences	number	allocated	SEN	1	2	nces	3	4	5	6	7 8	9	10		refused	required	Offer
Ashfield	Bagthorpe Primary School	20	15	15	0	0	0	0	1	3	0	0	3 7	7 0	1	1.328	0	5	0
Ashfield	Broomhill Junior School	58	75	60	0	0	0	0	27	31) [(0	1.837	0	0	2
Ashfield	Jacksdale Primary and Nursery School	11	20	5	0	0	0	0	2	3	0	0	0 0) [(0	2.093	0	6	0
Ashfield	Skegby Junior Academy	46	60	45												1.905	0	1	0
Ashfield	Woodland View Primary School	30	35	29	1	<u> </u>	0	0	12				0 0			0.715	0	1	0
	Carr Hill Primary and Nursery School	25	45	28	0	_	0	0	10		0		0 0	_		1.029	0	0	3
Bassetlaw	Prospect Hill Junior School	48	60	47	0		0	0		23	0		0 0		_	1.937	0	0	0
Broxtowe	Albany Junior School	43	60	28	0	-	0	0				0				1.699	0	13	0
Broxtowe	Beeston Rylands Junior School	31	50	30	0		0	0	13			0				12.191	0	1	0
Broxtowe	Eskdale Junior School	70	70	64	0	1	0	0	35	28	0	0	0 0) (0	1.579	0	5	0
Broxtowe	Fairfield Primary Academy	58	60	42												4.927	0	16	0
Broxtowe	Larkfields Junior School	59	60	60												3.135	0	1	1
Broxtowe	Toton Bispham Drive Junior School	56	60	51	0	-	0	0		21						1.288	0	5	0
Gedling	Arno Vale Junior School	82	60	60	0	2	0	0	25	32	0	1	0 0) (0	0.195	1	21	0
Gedling	Ernehale Junior School	93	70	65												1.399	0	28	0
Gedling	Killisick Junior School	45	60	42												1.397	0	4	1
Gedling	Porchester Junior School	52	45	43												0.367	0	12	3
Gedling	Priory Junior School	63	60	60	0	2	0	0	29	28	0	0	0 1		0	0.444	0	3	0
Gedling	Sir John Sherbrooke Junior School	50	50	50												4.030	0	1	0
Gedling	The Carlton Junior Academy	59	60	49												0.928	0	9	0
Gedling	Westdale Junior School	76	60	60												0.903	1	15	0
Mansfield	Eastlands Junior School	27	40	25	0	0	0	0	11			0) ((0	3.265	0	1	0
Mansfield	Leas Park Junior School	68	70	68	0	1	0	0				0	0 0			0.845	0	0	0
Mansfield	Newlands Junior School	55	60	53	0	-	0	0		21	<u> </u>		1 1			0.739	0	0	0
Mansfield	Sherwood Junior School	51	60	47	0		0	0	27			0			0	1.873	0	4	2
Newark	Lowe's Wong Anglican Methodist Junior School	66	100	63	0	2	0	0	33	28	0	0	0 0) (0	4.657	0	3	0
Newark	The Forest View Academy	51	60	51												0.917	0	0	0
Newark	The Minster School	5	5	5												6.452	0	0	0
Rushcliffe	Radcliffe-on-Trent Junior School	82	70	82	1	1	0	0	36	44	0	0	0 0) (0	4.078	0	0	0
Rushcliffe	Robert Miles Junior School	63	60	60												0.140	0	3	0
Rushcliffe	St Peter's CofE Junior School	86	90	88	0		0	0	48	30	0	0	2 5	5 1	0	1.424	0	0	2
Rushcliffe	West Bridgford Junior School	101	85	89	0	2	0	0	37	50	0	0	0 0) (0	1.393	5	7	0